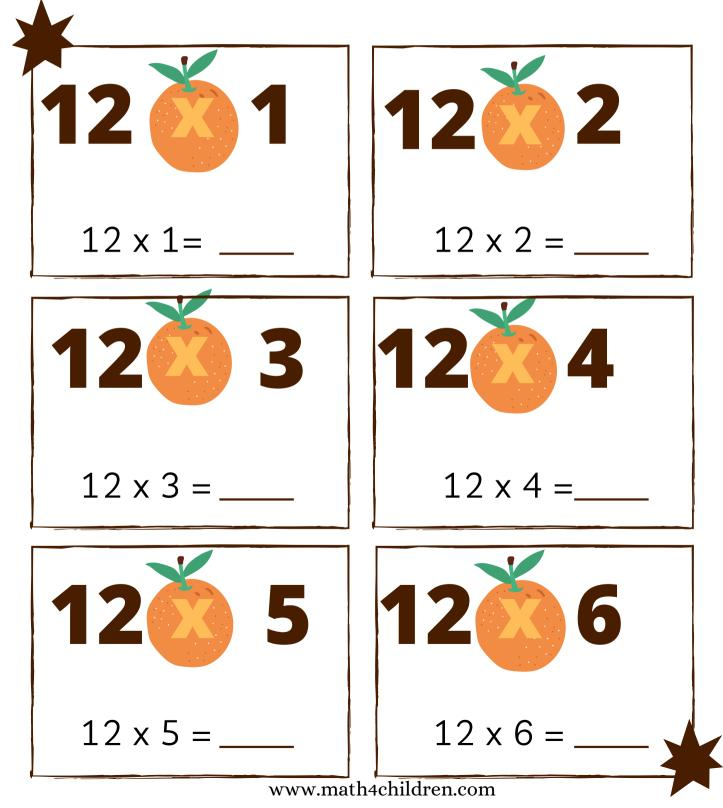
Grade & Section:

Teacher:

Date:

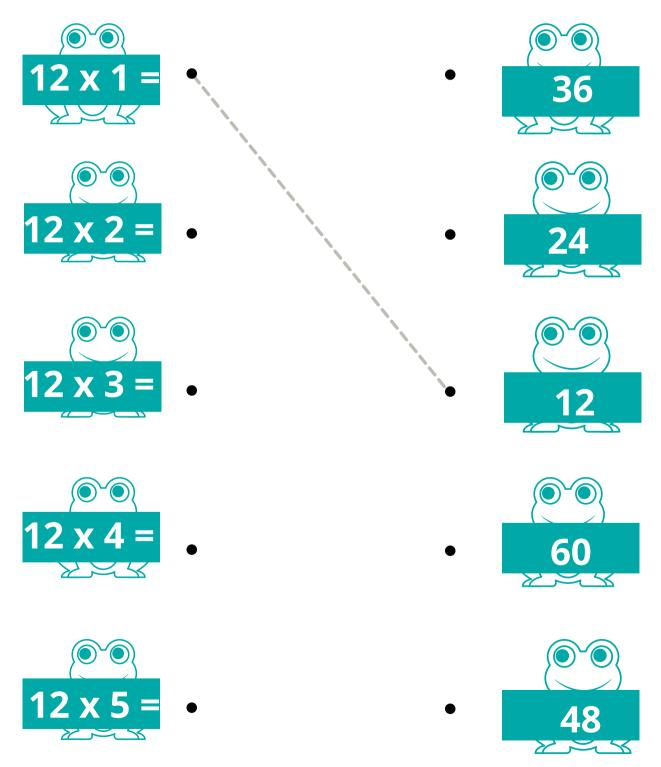
Multiplication

Find the product of the numbers below. Write your answer in the space below each problem.



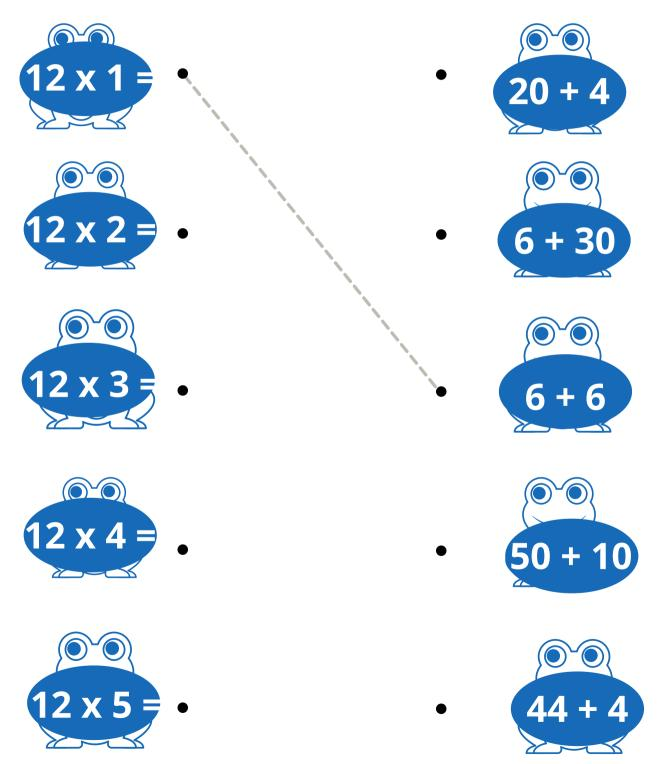
Matching Multiplication

Draw a line to match the problems to their answers below.



Matching Multiplication

Draw a line to match the problems to their answers below.



Name		Teacher	Teacher	
Class		Date		
Time Multi	to do plicatio	n!		
12	12	12	12	
×1	×3	×3	x2	
12	12	12	12	
×5	X6	×7	×8	
12	12	12	12	
×9	×10	×11	×12	
12	12	12	12	
×13	×14	×15	×16	

Multiplication

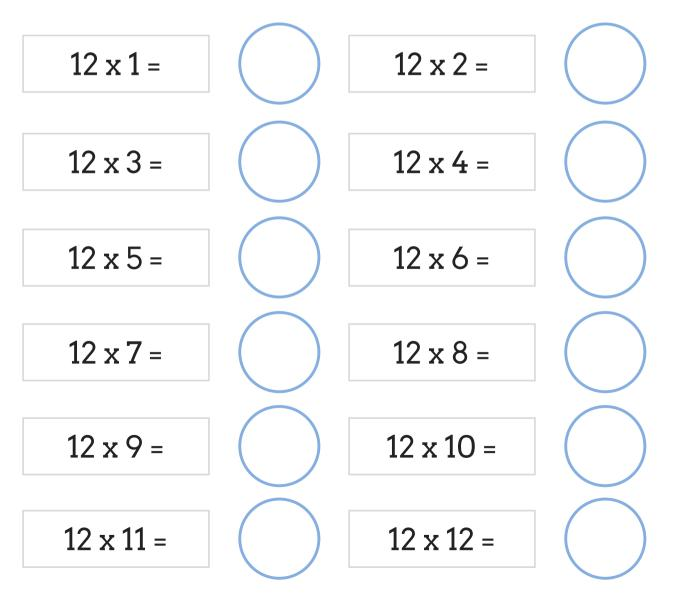
with fun



Year & Section

LET'S MAKE MULTIPLICATION FUN!

Solve the equations and write the correct answers in the bubbles.





Find the product of the numbers below

Name: Section:


1.

2.

3.

Date: Score:

Solve the problems listed below and fill in the correct answer in the spaces provided.




MULTIPLICATION

HAVE FUN LEARNING HOW TO MULTIPLY

Name	Section	
Date	Score	

Instructions: Solve the equation and fill in the answer.



NAME CLASS DATE

Multiplication

LET'S MULTIPLY

Solve the multiplication equations and write the correct answers in the circles.

